
smiths interconnect

REP Series

Environmentally-Sealed Rectangular Plastic Connectors



Disclaimer 2022

All of the information included in this catalogue is believed to be accurate at the time of printing. It is recommended, however, that users should independently evaluate the suitability of each product for their intended application and be sure that each product is properly installed, used and maintained to achieve desired results.


Smiths Interconnect makes no warranties as to the accuracy or completeness of the information, and disclaims any liability regarding its use.

Smiths Interconnect reserves the right to modify design and specifications, in order to improve quality, keep pace with technological development or meet specific production requirements.

No reproduction or use without express permission of editorial and pictorial content, in any manner.

REP Series

Environmentally - Sealed Rectangular Plastic Connectors



Optimised for use in rail and embedded applications

Smiths Interconnectors' REP Series of multi-pole, sealed, and plastic connectors, provides a quick and secure connection of embedded equipment across a wide range of applications, such as sensors, brakes, lighting, air conditioning and communications found within industrial, rail, test and measurement, automotive, public works and defence.

The REP Series is available with the proven Hypertac[®] hyperboloid contact technology which ensures excellent reliability under shock and vibration, and allows up to 20,000 mating cycles and high current rating up to 18 A. REP connectors are also available in the EasyREP version, using MR screw machined contacts and allowing up to 500 mating cycles.

REP and EasyREP connectors are available in three layouts, with 2, 6, and 12 ways. Both versions are available with crimp termination contacts, for cable harness applications, and with straight or bent termination contacts for PCB mount applications. A shunt accessory is available for both versions, enabling derivation inside the connector for transmission of information to different locations.

Only one contact can be used for cross section cables 0.5 mm² to 2.5 mm² (20-13 AWG) according to NFF 63-808 and EN 50306 standards. No specific tool is required, with consequent reduction of supply chain, maintenance and cabling costs. Furthermore, for easy mounting, the connector includes polarized guides and provides several configurations: cable to cable, clips, front and back panel mount.

REP and EasyREP connectors are available for delivery as a complete, tested pre-cabled solution according to customers' specifications.

Features

Compact, flexible design

Standard insulators available in 2, 6 and 12-way configurations Crimp, straight and bent termination options

Easy mounting and maintenance

No specific tooling required for mounting One contact required for cross-section cables 0.50-2.50 mm² (20-13 AWG) to NFF 63-808 and EN 50-306 standards

High quality, integrated features

Overmoulded silicone grommet and interfacial seal delivers IP66 and IP67 protection Vibration resistance to EN 61-373, Category 2 standards Compliance to fire and smoke standards Improved polarised guides Three coding devices: cable-to-cable, clip locking, and front and back panel mount

Contact technologies

Low insertion/extraction forces Minimal contact resistance Stable signal integrity

Benefits

Optimised for rail and embedded applications

Space and weight savings Qualified to ensure high degree of safety Able to accept a large panel of cables with standard offering

Fast and reliable connection

Ensure failure-free performance in extremely demanding environments Immunity to fretting caused by mating/unmating and shock and vibration

Reduced cost of ownership

Minimised supply chain, inventory and maintenance costs Lowered cabling costs

Superior performance

 $Hypertac^{\circledast}\,$ and MR contacts ensure higher current carrying capacity than contacts of the same size

Complete, tested pre-cabled solutions available to customer's exact specifications

Available Contact Technologies

Features and Benefits

Hypertac[®] Hyperboloid - Original HC

Long contact life

Industry-leading mating cycles (up to 20,000) provide low cost of ownership

Superior signal integrity

No discontinuity when measured down to 2ns

Low insertion/extraction forces

Ergonomic mating without cost and size of mate assist hardware

Lower contact resistance

Low power consumption / lower voltage drop across connector

Higher current ratings

Smaller contacts needed to carry power for reduced size and weight

Immunity to shock and vibration

Reliability under harsh environmental conditions

360° contact wipe

Self-cleaning contacts assure uninterrupted connection

Cable section

From 0.5 to 2.5 mm² cross section (20-13 AWG)

RoHS compliance

Screw-machined contact - MR

Rail standard contact life

Mechanical life >500 cycles

Tested signal integrity

No contact interruption >50 ns

Flexible design

The inner clip and the socket body are manufactured and plated separately

Reliable and cost effective

The production of machined specific contact bodies allows for high volume

Low insertion/extraction forces

Ergonomic mating without cost and size of mate assist hardware

Low contact resistance

Low power consumption / lower voltage drop across connector

Higher current ratings

Small contacts needed to carry power for reduced size and weight

Cable section

From 0.75 to 2.5 mm² cross section (18-13 AWG)

RoHS compliance





Technical Characteristics

STANDARDS

Contact Arrangements	2, 6, 12	
Contact Diameter	Size 16: Ø 1.50 mm (0.059 in)	
Weight (contacts included)	REP102 with contacts: 7.74g	
	REP202 with contacts: 8.18g	
	REP402 with bent contacts: 9g	
	REP402 with straight contacts: 8g	
	REP506 with contacts: 17.9g	
	REP606 with contacts: 19.3g	
	REP406 with bent contacts: 15.5g	
	REP406 with straight contacts: 13.5g	
	REP512 with contacts: 32.8g	
	REP612 with contacts: 33.9g	
	REP412 with bent contacts: 25g	
	REP412 with straight contacts: 22g	
Coding Configurations	Cable-to-cable, clip locking, panel mount	
Polarisation	180°	

Materials & Plating

Contacts	Gold over nickel plating	
Insulator	Polycarbonate	
Seal & Grommet	Overmoulded silicone	

Mechanical & Environmental

Contact Retention Force	> 70 N	_
Contact Retention Force PCB version	> 20 N	_
Clip Locking Retention Force	>110 N	-
Mating Cycles	> 500 cycles	-
Temperature Range	-75 °C to +100 °C (for crimp versions)	-
	-40 °C to +250 °C (for receptacles REP4xx)	
Vibration	Category 2 (bogie installation)	EN 61373
Flammability	I2 F1	NF F 16-101
	Condition 4	NF F 16-102
	HL3 for R22	EN 45545-2
	30s	EN ISO 11925-2
	Category 2	UNI CEI 11170-3
	V-0	UL94
Salt Spray	> 96 hours	ASTM-B-117
Fluid Resistance	Cleaning substances, gasoline/oil, acids,	
IP Level	IP66, IP67	EN 60529

Electrical

Current Rating	18 A	-
Voltage Rating	230 V (400 V with plastic dummy contacts)	EN 50124-1, pollution degree 3
Dielectric Withstanding Voltage	2725 V	EN 50124-1
Contact Resistance	≤ 2.5 mΩ	-
Insulation Resistance	≥ 5x10³ MΩ	-

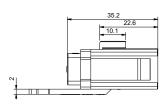
Dimensions 2,6,12-Way Connectors

2 Way Plugs & Receptacles

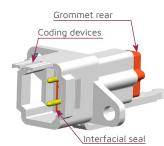
Cable Harness, Crimp Termination

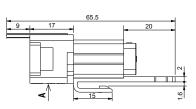
Female plug

P/N: REP-102-XX-2X-XX



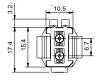


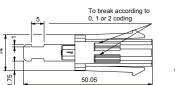


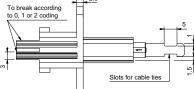


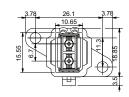
Male receptacle

P/N: REP-202-XX-20-XX



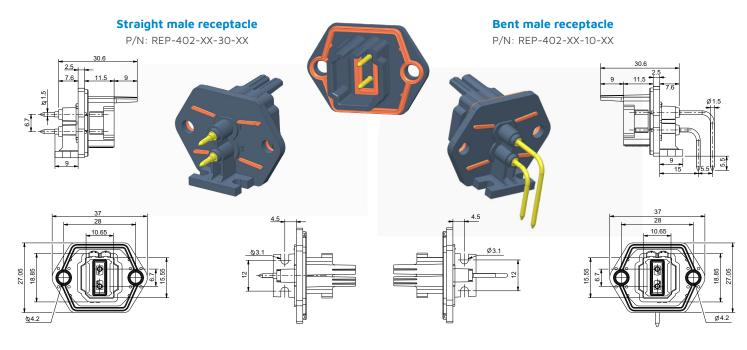






2 Way Receptacles

PCB/Panel Mount, Straight & Bent Termination

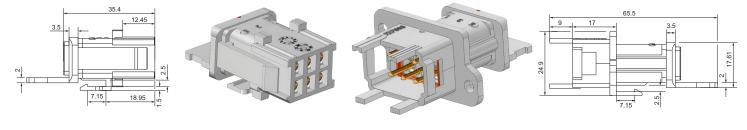


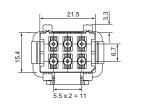
Dimensions are in mm | All specifications are subject to change without notice

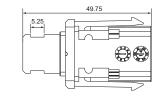
6 Way Plugs & Receptacles

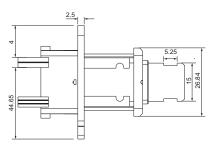
Female plug P/N: REP-506-XX-2X-XX

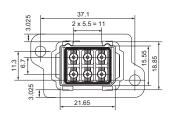
Male receptacle P/N: REP-606-XX-20-XX





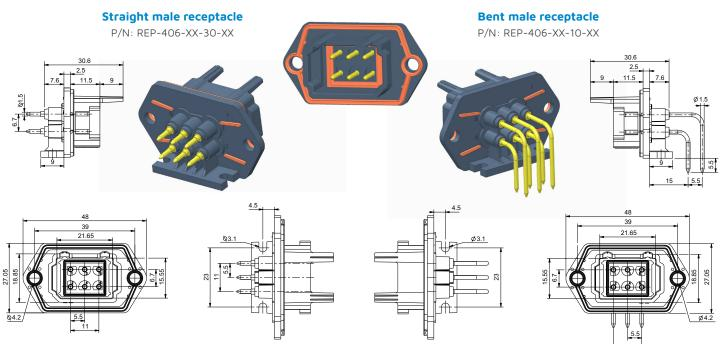






6 Way Receptacles

PCB/Panel Mount, Straight & Bent Termination



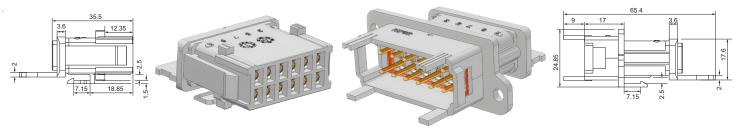
12 Way Plugs & Receptacles

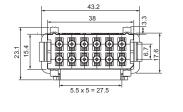
Cable Harness, Crimp Termination

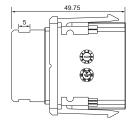
Female plug

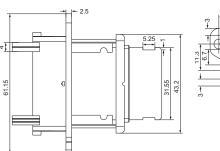
P/N: REP-512-XX-2X-XX

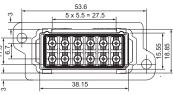
Male receptacle P/N: REP-612-XX-20-XX





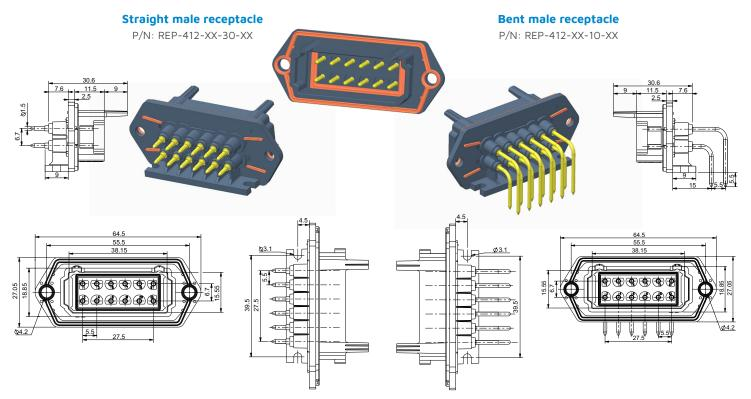






12 Way Receptacles

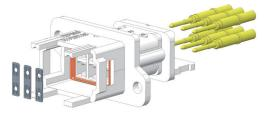
PCB/Panel Mount, Straight & Bent Termination

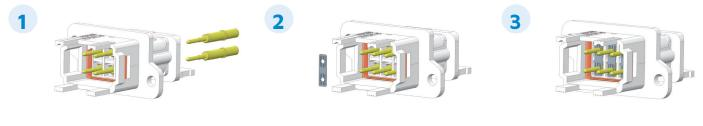


Dimensions are in mm | All specifications are subject to change without notice

Assembly Contacts & Accessories

Contact & Shunt Assembly





Contact insertion

Shunt installation

Installation complete

Accessories

CONNECTOR	Cable Retainer	Panel Seal	Panel Mount Bracket	Dummy Contacts ⁽¹⁾	Filler Plug	CONTACTS	Crimp- ing Tool	Loca- tor	Selector Positions Wire Cross Sections		
Female plug, 12-way REP 512	REP 007-12		REP 003-12			0151832-20-N1	Astro-tool TGV 101	TGV 202 rouge	Position 5: AWG 20-17 Only for 0151832-20-N1 Position 5: AWG 18-17 Only for 850-1018772- 000		
Female plug, 6-way REP 506	REP 007-06		REP 003-06			850-1018772-000	Daniels FT8	SH 463 rouge	Position 6: AWG 16-15 Position 7: AWG 14-13 Extraction Tool SD-0150000012		
Male receptacle, 12-way REP 612	REP 007-12	REP 006-12	REP 003-12	REP 002	REP 001	0151081-20-1G	Astro-tool TGV 101	TGV 202 rouge	Position 5: AWG 20-18 Position 6: AWG 16-14 Position 7: AWG 13		
Male receptacle, 6-way REP 606	REP 007-06	REP 006-06	REP 003-06					REP 901	Daniels FT8	SH 463 rouge	Extraction Tool SD-0150000012 (contacts) Insert Tool S_147 (Shunt REP 901)

(1) Use up to 400 V

Dimensions are in mm | All specifications are subject to change without notice

How To Order

REP						
1	2	3	4	5		
1 Series	REP Series [fixed	1				
2 Layout	4 0 6 Receptacle f 4 1 2 Receptacle f 5 0 6 Plug - 6 soci	or pcb or panel mount - or pcb or panel mount - or pcb or panel mount -	2 pin conta 6 pin conta 12 pin conta 5 1 2 I	cts		
3 Part - Polarity		ontact th Hyperboloid contacts th MR contacts**	* 2 3 Mal	ceptacle without contact le receptacle with contacts le receptacle with tinned contacts e receptacle with RoHS tinned		
4 Termination Style	 O O Without contact 1 O Bent termination contact for REP 402, 406 and 412 2 O Crimp contact 20-13 AWG for REP 102, 506, 512, 202, 606 and 612 (Pin and Hyperboloid Contact only) 2 1 Crimp contact 18-13 AWG for REP 102, 506, 512 (MR Contact only) 3 0 Straight termination contact for REP 402, 406 and 412 					
5 Accessories	 Without accessory Filler plug for REP 102, 506, 512, 202, 606 and 612 Plastic dummy contact for REP 102, 506, 512, 202, 606 and 612 Bracket for panel mounting for REP 202, 606 and 612 Spacer for straight termination contact for REP 402, 406 and 412 With accessory for cable retainer for REP 506, 512, 606 and 612 With shunts for REP 606 and 612 With panel seal for REP 606 and 612 					

You may also be interested in

Compact Signal and Ethernet PCB Connectors

Compact, high-speed, and reliable solution for PCB to PCB and floating mouting rack and panel applications Hyperboloid contact technology for signal and high speed quadrax 100 Ohm contacts

Compliance with the main European Railway standards (EN45545-2, NF F61030, EN50155:2017, STM-S-001ind.D & more), with MIL-C-28748 and MIL-STD-202-301 standards and EIA/IEC standards for contact resistance and environmental testing



Modular and Mini-Modular Connectors

Mixed signal, power, coaxial, fiber optic and pneumatic modules Provides up to 200 amp power Cable to chassis and rack & panel; Plastic backshell with strain relief and half turn quick disconnect jackscrew Float mountable for blind mating Configurations compliant to EN45545 standards Hyperboloid contact technology



Rugged M12 Connectors

Compact IP67 metal shell 360° EMI shielding Hyperboloid contact technology Compliant with rail fire and smoke standards Straight and right angle 90° rotatable backshell Compatible with most commonly used rail cables





INTERNATIONAL, ALASKA & HAWAII

Please contact one of the ISRs.

Courtney Darrah Inside Sales Representative cdarrah@keiconn.com 512-339-3324

Erin Gagne Inside Sales Representative egagne@keiconn.com 512-339-3331

Kevin Kientopf Inside Sales Representative kkientopf@keiconn.com 512-339-3315

Gabby Bozeman Inside Sales Representative gbozeman@keiconn.com 512-339-3325

John Davis Inside Sales Representative jdavis@keiconn.com 512-339-3311

> Erin Gagne Inside Sales Representative egagne@keiconn.com 512-339-3331

Courtney Darrah Inside Sales Representative cdarrah@keiconn.com 512-339-3324

John Davis

Inside Sales Representative jdavis@keiconn.com 512-339-3311

Gabby Bozeman Inside Sales Representative

gbozeman@keiconn.com 512-339-3325 Kevin Kientopf

Inside Sales Representative kkientopf@keiconn.com 512-339-3315

Scott Kirchmeier

Regional Sales Manager sales@keiconn.com 619-247-0736 (M) 512-339-3312 (O)

North American Sales Support Coverage

